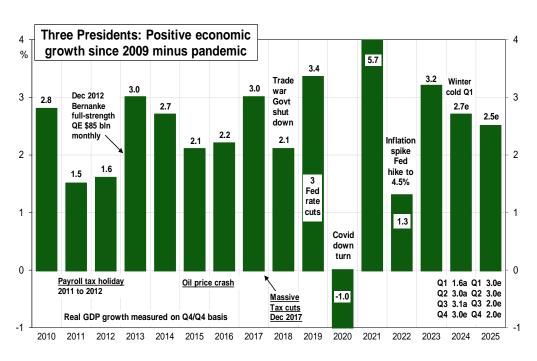
Financial Markets This Week

3 JANUARY 2025

Christopher S. Rupkey, CFA Chief Economist crupkev@fwdbonds.com

2025 GDP OUTLOOK

We look for 2.5% real GDP growth this year as the Fed measures it Q4/Q4. Trump 2.0 has а pro-growth agenda, but many of the fiscal stimulus proposals mav never get voted through, and the trade tariffs are likely to slow things down like they did in Trump 1.0. Speaking on how the Fed measures the it. December meeting forecasts see very low 2.1%



growth in 2025, possibly because they see potential, long term GDP of just 1.8%. Since 2010 there have not been more than a handful of years with annual Q4/Q4 real GDP growth less than 1.8%. Average growth counting 2010 through 2023 is 2.4%.

Reviewing how the economy got here, growth was 3.0% in 2017, the first year of Trump 1.0, something to crow about, although growth was already headed there before the Tax Cuts & Jobs Act was signed in December 2017. The best part of that legislation for the stock market and corporate earnings, if not the economy, was the permanent corporate tax cut from 35% down to 21%. Anyway in 2018 real GDP slowed to 2.1% thanks to the trade war, Federal government shutdown, 20.2% stock market drop and the draconian monetary policy tightening to a Fed funds rate peak of 2.5% in December. Growth bounced to 3.4% in 2019 even with more trade war noise with China. Hope Powell does not believe his three 25 bps rate cuts from 2.5% to 1.75% in 2019 caused the Imports subtracted from real GDP spending (in \$ billions)

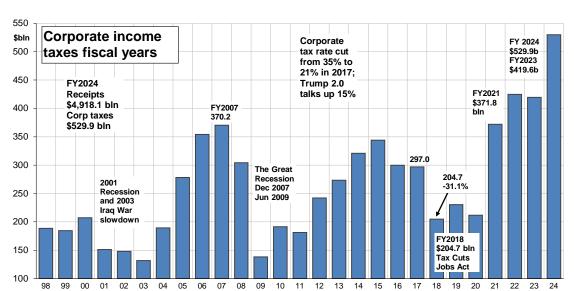
Q4/Q4 growth	2022	2023	2024e	2024e	% Total
REAL GDP	1.3	3.2	2.6	23,547	100.0
CONSUMPTION	1.6	3.0	2.8	16,224	68.9
Durables	-1.5	5.8	3.7	2,078	8.8
Nondurables	-1.6	2.2	1.8	3,442	14.6
Services	3.2	2.8	3.0	10,734	45.6
INVESTMENT	-0.5	2.2	4.2	4,422	18.8
Business Plant	9.7	9.7	0.4	672	2.9
& Equipment and	6.1	3.1	6.8	1,383	5.9
Intellectual Property	10.3	4.1	3.7	1,523	6.5
Homes	-16.4	2.5	1.9	790	3.4
Inventories	-32.5	-67.0	30.7	62	0.3
EXPORTS	5.0	2.0	4.1	2,664	11.3
IMPORTS	2.0	1.2	8.1	3,778	16.0
GOVERNMENT	0.5	4.3	3.3	3,998	17.0
Federal defense	-1.4	1.7	5.7	878	3.7
Fed nondefense	-0.5	1.2	2.2	658	2.8
State and local	1.4	5.7	2.7	2,462	10.5
2024e in table assumes Q4 grows same pace as Q1-Q3 average growth					

economy's reacceleration. Any Fed Chair kudos for that were surely lost after he unleashed the worst inflation outbreak since the 80s. There was the pandemic in 2020, GDP down 1.0%, and the 5.7% rebound in 2021. -1.0 plus 5.7% divided by two equals 3.4%. the same growth as 2019. It all evens out the economic growth despite all the claims that Federal government stimulus, including \$600 and \$1400 checks for consumers with the stamp of approval by Trump 1.0, and Fed QE bond purchases of \$1.9 trillion in the first half of 2020 (if you own "Bitcoin at \$125" and believe Fed QE matters) pushed growth too fast. Maybe it just all evens out in the end without blame or credit for anyone, anyone.

fwd: Bonds

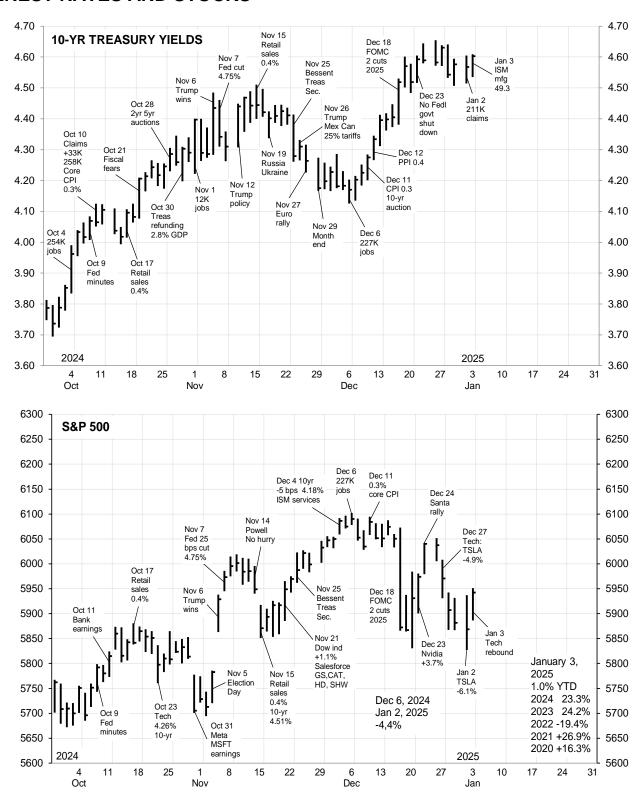
Still going with this newsletter's economic history lesson based in part with slides we got from Scott Bessent Treasury Secretary-elect's class at Yale. Perhaps the inflation spike and Fed raising interest rates in 2022 to 4.5% by the end of the year slowed growth to 1.3%. There were geopolitical risks with Russia invading Ukraine in February 2022 and the S&P 500 fell as much as 27.5%. Growth rebounded under Biden to 3.2% in 2023. That's the economic history lesson for this week. Recent Republican and Democratic administrations oversaw, were both there and present, when US economic growth reached the heights of 3%. We expect that growth slows to 2.7% in 2024 as it was cold in Q1 2024 which took a toll on growth for the Q4/Q4 year. Ahead in 2025, we expect more of the same with perhaps some second thoughts on the part of consumers and businesses about tariffs and policies in Washington which could slow economic growth in the second half of the year. Stay tuned. Watch here where the world goes next.

Calendar vear 2024 Q4/Q4 -25.8% to \$111.2 bln estimated, the decline due to disasters natural delayed filings (California). Dec 24/Dec 23 -5.2% \$89.0 to billion estimated.



Choppy tax collections make it difficult to forecast profit growth, but it does appear the year-on-year increase is slowing in Q4 2024 to be reported later on this month in corporate earnings reports.

INTEREST RATES AND STOCKS



Not sure why much was made about the two back-to-back years of 20% stock market gains. That's right up there in importance as the market stats back to the 1950s on the Santa Claus Rally: the final 5 trading days of last year and first 2 trading days of the year 2025. The Fed only penciled in two rate cuts in 2025, and market odds of a 25 bps rate cut to 4.25% at the March 18-19, 2025 meeting are fifty-fifty based on April 2025 Fed funds futures. Perfectly clear. Happy New Year.

Economic and Markets Research

Analyst Certification

The views expressed in this report accurately reflect the personal views of the research staff at FWDBONDS LLC, the primary analysts responsible for this report, about the subject securities or issuers referred to herein, and no part of such analysts' compensation was, is or will be directly or indirectly related to the specific recommendations or views expressed herein.

fwd: Bonds

The information herein is provided for information purposes only, and is not to be used or considered as an offer or the solicitation of an offer to sell or to buy or subscribe for securities or other financial instruments. Neither this nor any other communication prepared by FWDBONDS LLC should be construed as investment advice, a recommendation to enter into a particular transaction or pursue a particular strategy, or any statement as to the likelihood that a particular transaction or strategy will be effective in light of your business objectives or operations. Before entering into any particular transaction, you are advised to obtain such independent financial, legal, accounting and other advice as may be appropriate under the circumstances. In any event, any decision to enter into a transaction will be yours alone, not based on information prepared or provided by FWDBONDS LLC. FWDBONDS LLC hereby disclaims any responsibility to you concerning the characterization or identification of terms, conditions, and legal or accounting or other issues or risks that may arise in connection with any particular transaction or business strategy. While FWDBONDS LLC believes that any relevant factual statements herein and any assumptions on which information herein are based, are in each case accurate, FWDBONDS LLC makes no representation or warranty regarding such accuracy and shall not be responsible for any inaccuracy in such statements or assumptions. Note that FWDBONDS LLC may have issued, and may in the future issue, other reports that are inconsistent with or that reach conclusions different from the information set forth herein. Such other reports, if any, reflect the different assumptions, views and/or analytical methods of the analysts who prepared them, and FWDBONDS LLC is under no obligation to ensure that such other reports are brought to your attention.

Copyright 2025 FWDBONDS LLC All Rights Reserved

The articles and opinions in this publication are for general information only, are subject to change, and are not intended to provide specific investment, legal, tax or other advice or recommendations. The information contained herein reflects the thoughts and opinions of the noted authors only. We are not offering or soliciting any transaction based on this information. We suggest that you consult your attorney, accountant or tax or financial advisor with regard to your situation. Although information has been obtained from sources we believe to be reliable, neither the authors nor FWDBONDS LLC vouch for its accuracy, and such information may be incomplete or condensed. Neither the authors nor FWDBONDS LLC shall be liable for any typographical errors or incorrect data obtained from reliable sources or factual information.

Opinions, estimates, forecasts, and other views contained in this document are those of the FWDBONDS LLC research group, and does not necessarily represent the views of FWDBONDS LLC or its management. Although the Financial Markets This Week newsletter attempts to provide reliable, useful information, it does not guarantee that the information or other content in this document is accurate, current or suitable for any particular purpose. All content is subject to change without notice. All content is provided on an "as is" basis, with no warranties of any kind whatsoever. Information from this document may be used with proper attribution. Alteration of this document or its content is strictly prohibited. ©2025 by FWDBONDS LLC.

By the way, in the way of the usual disclaimers, this is a final legal reminder that there is no investment advice offered or given anywhere in this newsletter or on the fwdbonds.com website. These are just the things we would like to see before we save, invest, spend, and otherwise plan for the future, which of course is always uncertain.